

22-23 Climate Survey for Campus-based Staff

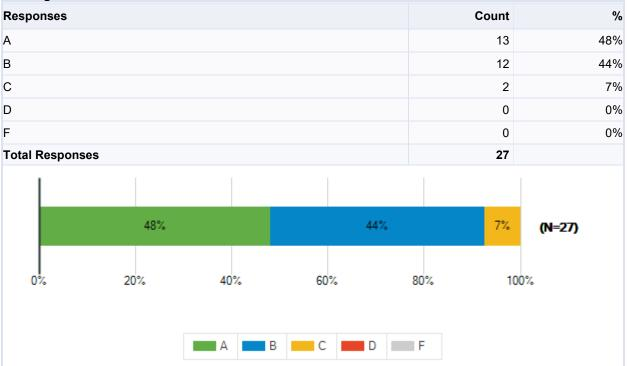
Survey Results

Beasley Elementary

Lamar Consolidated ISD February 1 - 22, 2023



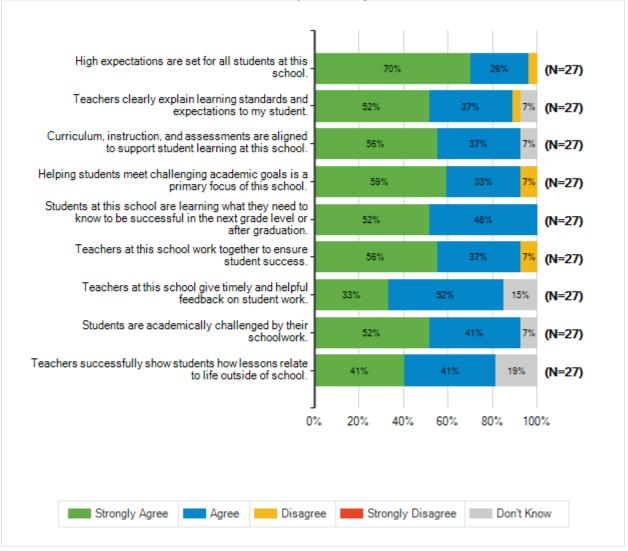
Students receive grades of A, B, C, D or F to report the quality of their work. What grade would you give the overall quality of the education at your school? On this scale, A represents outstanding, C is average and F is failing.



How strongly do you agree or disagree with each of the following statements?

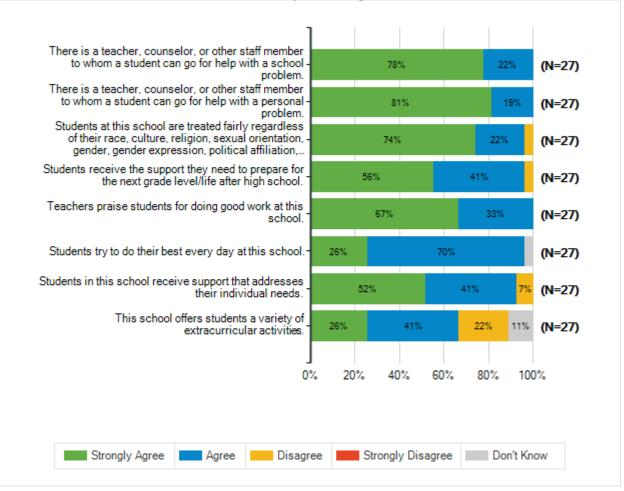
Below are statements about the quality of education your students receive at this school. As you respond, please think about your experiences this school year.

		Strongly Agree	Agree	Disagree	Strongly Disagree	Don't Know	Total Responses
	High expectations are set for	19	7	1	0	0	
(a)	High expectations are set for all students at this school.	70%	26%	4%	0%	0%	27
	Teachers clearly explain	14	10	1	0	2	
(b)	learning standards and expectations to my student.	52%	37%	4%	0%	7%	27
	Curriculum, instruction, and assessments are aligned to	15	10	0	0	2	
(c)	support student learning at this school.	56%	37%	0%	0%	7%	27
	Helping students meet	16	9	2	0	0	
(d)	challenging academic goals is a primary focus of this school.	59%	33%	7%	0%	0%	27
	Students at this school are learning what they need to	14	13	0	0	0	
(e)	know to be successful in the next grade level or after graduation.	52%	48%	0%	0%	0%	27
	Teachers at this school work	15	10	2	0	0	
(f)	together to ensure student success.	56%	37%	7%	0%	0%	27
	Teachers at this school give	9	14	0	0	4	
(g)	timely and helpful feedback on student work.	33%	52%	0%	0%	15%	27
	Students are academically	14	11	0	0	2	
(h)	challenged by their schoolwork.	52%	41%	0%	0%	7%	27
	Teachers successfully show	11	11	0	0	5	
(i)	students how lessons relate to life outside of school.	41%	41%	0%	0%	19%	27

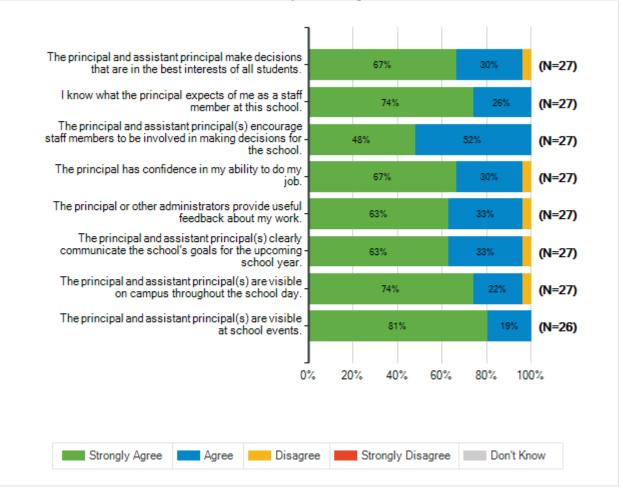


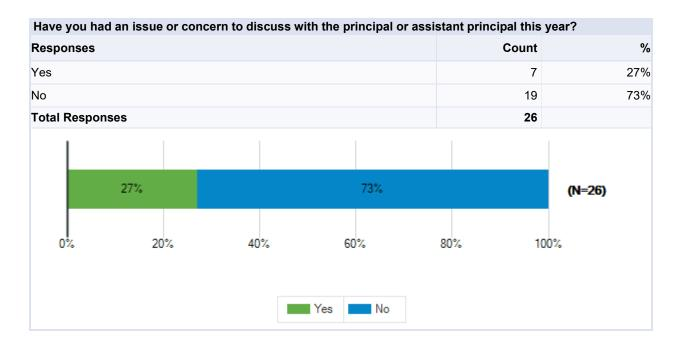
How strongly do you agree or disagree with each of the following statements?

	low are statements about the ur experiences this school ye		udents rece	ive at school.	As you respo	ond, please thi	nk about
		Strongly Agree	Agree	Disagree	Strongly Disagree	Don't Know	Total Responses
	There is a teacher, counselor, or other staff member to	21	6	0	0	0	
(a)	whom a student can go for help with a school problem.	78%	22%	0%	0%	0%	27
	There is a teacher, counselor, or other staff member to	22	5	0	0	0	
(b)	whom a student can go for help with a personal problem.	81%	19%	0%	0%	0%	27
	Students at this school are treated fairly regardless of their race, culture, religion,	20	6	1	0	0	
(c)	sexual orientation, gender, gender expression, political affiliation, physical appearance or ability.	74%	22%	4%	0%	0%	27
	Students receive the support they need to prepare for the next grade level/life after high	15	11	1	0	0	
(d)	next grade level/life after high school.	56%	41%	4%	0%	0%	27
	Teachers praise students for	18	9	0	0	0	
(e)	doing good work at this school.	67%	33%	0%	0%	0%	27
	Students try to do their best	7	19	0	0	1	
(f)	every day at this school.	26%	70%	0%	0%	4%	27
	Students in this school receive support that	14	11	2	0	0	
(g)	addresses their individual needs.	52%	41%	7%	0%	0%	27
	This school offers students a	7	11	6	0	3	
(h)	variety of extracurricular activities.	26%	41%	22%	0%	11%	27



	elow are statements related to periences this school year.	your scho	or s readers	mp. As you re	spond, pieas	e mink about y	Jour
		Strongly Agree	Agree	Disagree	Strongly Disagree	Don't Know	Total Responses
	The principal and assistant principal make decisions that	18	8	1	0	0	
(a)	are in the best interests of all students.	67%	30%	4%	0%	0%	27
	I know what the principal	20	7	0	0	0	
(b)	expects of me as a staff member at this school.	74%	26%	0%	0%	0%	27
	The principal and assistant principal(s) encourage staff	13	14	0	0	0	
(c)	members to be involved in making decisions for the school.	48%	52%	0%	0%	0%	27
	The principal has confidence	18	8	1	0	0	
(d)	in my ability to do my job.	67%	30%	4%	0%	0%	27
	The principal or other	17	9	1	0	0	
(e)	administrators provide useful feedback about my work.	63%	33%	4%	0%	0%	27
	The principal and assistant principal(s) clearly	17	9	1	0	0	
(f)	communicate the school's goals for the upcoming school year.	63%	33%	4%	0%	0%	27
	The principal and assistant principal(s) are visible on	20	6	1	0	0	
(g)	campus throughout the school day.	74%	22%	4%	0%	0%	27
	The principal and assistant	21	5	0	0	0	
(h)	principal(s) are visible at school events.	81%	19%	0%	0%	0%	26



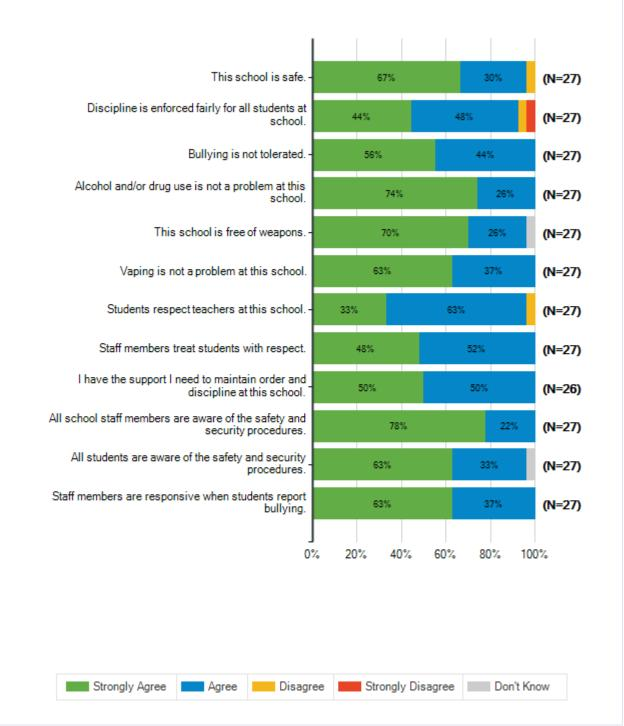


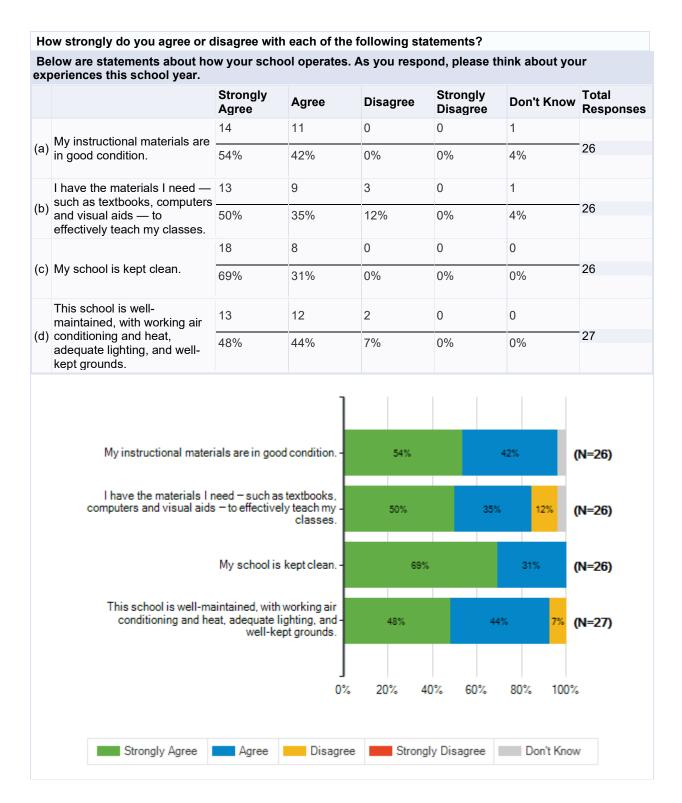
	ıbsp hen you have had an issue o	r concern to	discuss wit	h a school ad	ministrator		
		Strongly Agree	Agree	Disagree	Strongly Disagree	Don't Know	Total Response
	ha ar cha waa ayailahla ta	5	1	1	0	0	
(a)	he or she was available to talk to you.	71%	14%	14%	0%	0%	7
	he or she was courteous	5	2	0	0	0	
b)	and listened to your concerns.	71%	29%	0%	0%	0%	7
	he or she responded to	5	2	0	0	0	
c)	your concerns in a professional manner.	71%	29%	0%	0%	0%	7
	he or she resolved your	4	2	1	0	0	
d)	he or she resolved your concerns.	57%	29%	14%	0%	0%	7
							(N -7)
	he or she wa	aa ayailabla ta	a talk to you .	71'		14% 14% (N=7)
	he or she was court	teous and liste	ened to your _ concerns.	71	%	29% (N=7)
	he or she respon	professio	onal manner.	71	%	29% (N=7)
	he or sh	e resolved yo	ur concerns	57%	2	14% (N=7)
] 0%	20% 4	10% 60%	80% 100%	
	Strongly Agree	Agree	Disagre	e Strong	gly Disagree	Don't Knov	v

		Strongly Agree	Agree	Disagree	Strongly Disagree	Don't Know	Total Response
	I regularly communicate with	8	11	2	1	4	
a)	parents about their child's academic achievements.	31%	42%	8%	4%	15%	26
	Parents support me when	9	10	1	0	6	
b)	addressing an academic problem with their child.	35%	38%	4%	0%	23%	26
	Parents support me when	5	15	1	0	5	
c)	addressing a behavior problem with their child.	19%	58%	4%	0%	19%	26
	Parent input about student	14	11	0	0	1	
(d)	learning needs is respected and valued at this school.	54%	42%	0%	0%	4%	26
	Parent input is used to	7	14	2	0	3	
e)	improve instruction at this school.	27%	54%	8%	0%	12%	26
	l regularly communica child's	te with parent academic acl	s about their _ hievements.	31%	42%	8% 15% (N=26)
F	Parents support me when address	ing an acade wit	mic problem h their child.	35%	38%	23% (N=26)
	Parents support me when addre	ssing a behav wit	vior problem h their child.	19%	58%	19% (N=26)
	Parent input about student lea	arning needs i and valued at	is respected this school.	54%		42%	N=26)
	Parent input is used to i	mprove instru	uction at this school.	27%	54%	<mark>8%</mark> 12% (N=26)
			0%	% 20%	40% 60%	80% 100%	5

How strongly do you agree or disagree with each of the following statements? Below are statements related to safety and behavior. As you respond, please think about your experiences this school year.

una	s school year.	O 1 I					T . (.)
		Strongly Agree	Agree	Disagree	Strongly Disagree	Don't Know	Total Responses
		18	8	1	0	0	
(a)	This school is safe.	67%	30%	4%	0%	0%	27
	Discipline is enforced fairly for	12	13	1	1	0	
(b)	Discipline is enforced fairly for all students at school.	44%	48%	4%	4%	0%	27
		15	12	0	0	0	
(c)	Bullying is not tolerated.	56%	44%	0%	0%	0%	27
	Alcohol and/or drug use is not	20	7	0	0	0	
(d)	Alcohol and/or drug use is not a problem at this school.	74%	26%	0%	0%	0%	27
	This school is free of	19	7	0	0	1	
(e)	weapons.	70%	26%	0%	0%	4%	27
	Vaping is not a problem at	17	10	0	0	0	
(f)	vaping is not a problem at this school.	63%	37%	0%	0%	0%	27
	Students respect teachers at	9	17	1	0	0	
(g)	this school.	33%	63%	4%	0%	0%	27
	Staff members treat students	13	14	0	0	0	
(h)	Staff members treat students with respect.	48%	52%	0%	0%	0%	27
	I have the support I need to	13	13	0	0	0	
(i)	maintain order and discipline at this school.	50%	50%	0%	0%	0%	26
	All school staff members are	21	6	0	0	0	
(j)	aware of the safety and security procedures.	78%	22%	0%	0%	0%	27
	All students are aware of the	17	9	0	0	1	
(k)	safety and security procedures.	63%	33%	0%	0%	4%	27
	Staff members are	17	10	0	0	0	
(I)	responsive when students report bullying.	63%	37%	0%	0%	0%	27





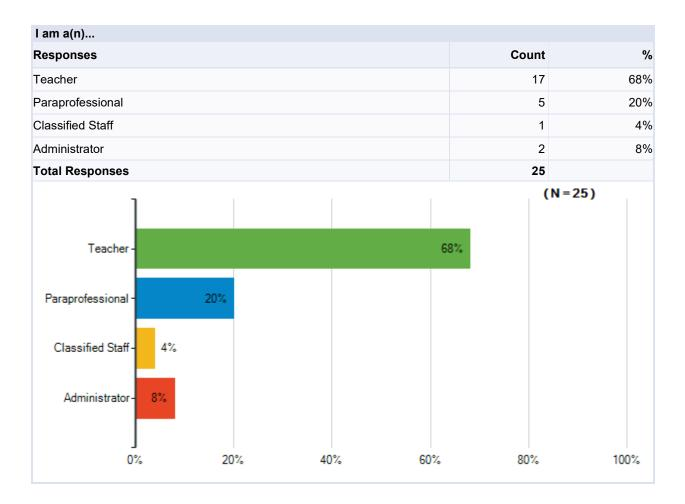
		Strongly Agree	Agree	Disagree	Strongly Disagree	Don't Know	Total Responses
	Collaboration is encouraged	16	10	1	0	0	
(a)	among teachers and staff at this school.	59%	37%	4%	0%	0%	27
	I feel respected and	14	9	3	0	1	
(b)	supported by the principal and other administrators at this school.	52%	33%	11%	0%	4%	27
	I feel respected and	15	12	0	0	0	
(c)	supported by other teachers at this school.	56%	44%	0%	0%	0%	27
		18	6	3	0	0	
(d)	I enjoy working at this school.	67%	22%	11%	0%	0%	27
		at	this school.	28%		3/76	(N=27)
	Collaboration is encouraged	among teache at	this school.	59%		37%	(N=27)
	I feel respected and supp other adn	orted by the p ninistrators at	this school.	52%	33	6 11%	(N=27)
	I feel respected and supp		teachers at this school.	56%		44%	(N=27)
	l enj	oy working at	this school	67%		22% 11%	(N=27)
			0%	20% 4	10% 60%	80% 100%	,

		Strongly Agree	Agree	Disagree	Strongly Disagree	Don't Know	Total Responses
	There is someone I can go to in my department/school to	16	10	1	0	0	
(a)	help me with a school problem.	59%	37%	4%	0%	0%	27
	There is someone I can go to	14	10	1	1	1	
b)	in my school/district to help me with a personal problem.	52%	37%	4%	4%	4%	27
	My principal/direct supervisor	11	13	3	0	0	
c)	interacts with me on a regular basis.	41%	48%	11%	0%	0%	27
	My principal/direct supervisor	12	13	2	0	0	
(d)	My principal/direct supervisor is available when needed.	44%	48%	7%	0%	0%	27
		16	11	0	0	0	
e)	I ask for help when I need it.	59%	41%	0%	0%	0%	27
	There is someone I can go	ne with a scho	ol problem.	59% 52%	37		N=27) N=27)
	My principal/direct supervis		with me on a gular basis.	41% 4		% 11%	N=27)
	My principal/direct sup	ervisor is ava	ailable when needed	44%	489	6 <mark>7%</mark> (N=27)
	l as	k for help wh	en Ineedit	59%		41% (N=27)
			0%	20% 4	0% 60%	80% 100%	

		Strongly Agree	Agree	Disagree	Strongly Disagree	Don't Know	Total Responses
	LCISD offers quality	9	14	2	1	1	
a)	professional development opportunities.	33%	52%	7%	4%	4%	27
	I have been provided with professional development opportunities and/or training	11	15	1	0	0	
b)	to meet the current requirements and expectations of my job.	41%	56%	4%	0%	0%	27
		15	9	2	0	0	
c)	I feel prepared to meet the needs of my students.	58%	35%	8%	0%	0%	26
	I am provided resources to	12	12	2	0	0	
d)	meet the needs of my students.	46%	46%	8%	0%	0%	26
	LCISD offers quality		levelopment pportunities.	33%	52%	7% (N=27)
	I have been provided with opportunities and/or to	professional d	levelopment	41%	563		N=27)
	requirements a	nd expectation	is of my job.				-
	I feel prepared to meet	the needs of r	ny students	58%		35% 8% (N=26)
	I am provided resource	s to meet the	needs of my students.	46%	46	% <mark>8%</mark> (N=26)

		Strongly Agree	Agree	Disagree	Strongly Disagree	Don't Know	Total Responses
	All students have equitable	14	11	0	0	2	
(a)	access and opportunity to succeed.	52%	41%	0%	0%	7%	27
	The district distributes	7	10	5	2	3	
b)	resources equitably to all schools in the district.	26%	37%	19%	7%	11%	27
	The district equitably	10	14	1	1	1	
(c)	represents students and families of diverse backgrounds.	37%	52%	4%	4%	4%	27
	The district treats students	10	14	2	0	1	
(d)	equitably.	37%	52%	7%	0%	4%	27
	Curriculum motoriale are	8	12	3	0	4	
e)	Curriculum materials are culturally diverse.	30%	44%	11%	0%	15%	27
	All students have an 2000]				
	All students have equitable The district distribute	s resources ed	succeed.	52%			N=27) N=27)
	The district distribute	s resources eo schools ir	succeed. uitably to all the district.			9% 7% 11% (
	The district distribute The district equitab familie	s resources ec schools ir ly represents s	succeed. uitably to all the district. students and ackgrounds.	26%	37% 1	9% 7% 11% (N=27)
	The district distribute The district equitab familie	s resources ec schools ir ly represents s es of diverse b t treats studen	succeed. uuitably to all the district. students and ackgrounds. ts equitably	26% 37%	37% 1	9% 7% 11% (7% (N=27) N=27)
	The district distribute The district equitab familie The distric	s resources ec schools ir ly represents s es of diverse b t treats studen	succeed. uuitably to all the district. students and ackgrounds. ts equitably	26% 37% 37% 30%	37% 1 52% 52%	9% 7% 11% (7% (N=27) N=27) N=27) N=27)

		Strongly Agree	Agree	Disagree	Strongly Disagree	Don't Know	Total Responses
	School leaders and staff at	19	8	0	0	0	
a)	my student's school are welcoming to families of all cultures.	70%	30%	0%	0%	0%	27
	School leaders and staff at my student's school are	20	7	0	0	0	
(b)	welcoming to families of all economic backgrounds.	74%	26%	0%	0%	0%	27
	School leaders and staff at my student's school are	20	7	0	0	0	
(c)	welcoming to families of all races/ethnicities.	74%	26%	0%	0%	0%	27
	School leaders and staff at my student's school are	19	8	0	0	0	
(d)	welcoming to families of all religions.	70%	30%	0%	0%	0%	27
	School leaders and staff at my student's school are	20	7	0	0	0	
e)	welcoming to families who speak languages other than English.	74%	26%	0%	0%	0%	27
	School leaders and staff welcoming	at my student's g to families of	s school are all cultures.	705	%	30% (N=27)
	School leaders and staff welcoming to families of a	at my student's Ill economic bi	s school are ackgrounds.	74	%	26% (N=27)
	School leaders and staff	at my student'	s school are				
	welcoming to famil	ies of all races	/ethnicities.	74	%	26% (N=27)
	School leaders and staff welcoming	at my student's to families of		705	%	30% (N=27)
	School leaders and staff welcoming to families who sp			74	%	26%	N=27)
] 0%	. 20% 4	40% 60%	80% 100%	

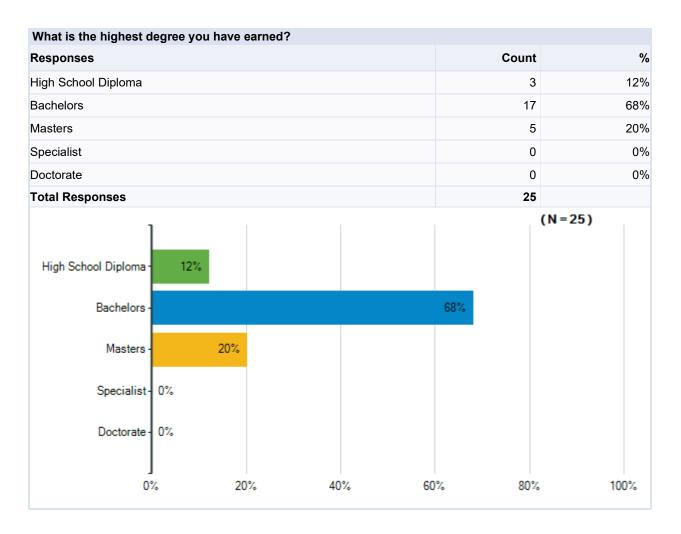


Responses			Count	%
Pre-Kindergarten			4	27%
Kindergarten			7	47%
Grade 1			7	47%
Grade 2			7	47%
Grade 3			7	47%
Grade 4			7	47%
Grade 5			7	47%
Grade 6			0	
				0%
Grade 7			0	0%
Grade 8			0	0%
Grade 9			0	0%
Grade 10			0	0%
Grade 11			0	0%
Grade 12			0	0%
Total Unique Responses			15	
Total Responses			46	
Pre-Kindergarten - Kindergarten - Grade 1 - Grade 2 - Grade 3 - Grade 4 - Grade 5 - Grade 5 - Grade 6 - 0% Grade 7 - 0% Grade 7 - 0% Grade 9 - 0% Grade 9 - 0% Grade 10 - 0%	27%	47% 47% 47% 47% 47% 47%	(N = 1	5)
Grade 12 - 0%				

Note: Multiple answers per participant possible. Percentages added may exceed 100 since a participant may select more than one answer for this question.

Responses					Count	%
anguage Arts					10	67%
Mathematics					6	40%
Science					6	40%
Social Studies					9	60%
Foreign Languages					0	0%
Art, Music, Other Performing Arts					2	13%
Special Education					1	7%
English Language Learners					3	20%
Physical Education					1	7%
Career/Vocational					0	0%
Not Applicable					0	0%
Other (Please specify)					2	13%
Total Unique Responses					15	
Total Responses					40	
,					(N=15	5)
Language Arts -				67%		
Mathematics -			40%			
Science -			40%			
Social Studies				60%		
Foreign Languages -	0%					
Art, Music, Other Performing Arts -	13%					
Special Education -	7%					
English Language Learners -	2	0%				
Physical Education -	7%					
Career/Vocational -	0%					
Not Applicable -	0%					
Other (Please specify) -	13%					

Note: Multiple answers per participant possible. Percentages added may exceed 100 since a participant may select more than one answer for this question.



	• •	n this district?		•	
Responses				Count	%
₋ess than 1 year				1	4%
1 to 2 years				4	17%
3 to 5 years				5	21%
6 to 10 years				4	17%
More than 10 years				10	42%
Fotal Responses				24	
Less than 1 year- 1 to 2 years- 3 to 5 years- 6 to 10 years-	17% 21% 17%	1081			
More than 10 years -		42%			
0%	20%	40%	60%	80%	100%

Which of the following best descr	ibes your race	e/ethnicity?				
Responses					Count	%
Asian					0	0%
Native Hawaiian or Pacific Islander					0	0%
Black or African American					2	8%
Multi-Racial					0	0%
Hispanic or Latino					7	29%
White					15	63%
American Indian and Alaska Native					0	0%
Total Responses					24	
Asian - Native Hawaiian or Pacific Islander - Black or African American- Multi-Racial - Hispanic or Latino- White - American Indian and Alaska Native -	0% 8% 0%	29%		63%		
ل 0	1 % 20)% 4	0%	60%	80%	100%